## **MATTHEW NEIDELL**

Columbia University, USA, and IZA, Germany

#### **NICO PESTEL**

Maastricht University, The Netherlands, and IZA, Germany



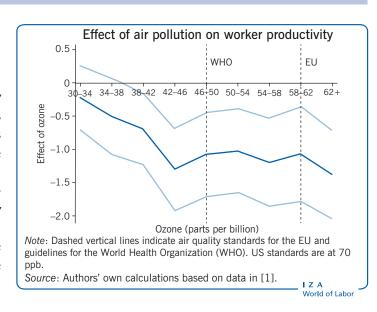
# Air pollution and worker productivity

Higher levels of air pollution reduce worker productivity, even when air quality is generally low

Keywords: air pollution, worker productivity, environmental policy

#### **ELEVATOR PITCH**

Environmental regulations are typically considered to be a drag on the economy. However, improved environmental quality may actually enhance productivity by creating a healthier workforce. Evidence suggests that improvements in air quality lead to improvements in worker productivity at the micro level across a range of sectors, including agriculture, manufacturing, and the service sectors, as well as at more aggregate macro levels. These effects also arise at levels of air quality that are below pollution thresholds in countries with the highest levels of environmental regulation. The findings suggest a new approach for understanding the consequences of environmental regulations.



## **KEY FINDINGS**

#### **Pros**

- Working in a cleaner air environment facilitates higher levels of productivity.
- Poor air quality does not affect a worker's decision to work or the number of hours worked, at least on a daily basis, for the levels of pollution found in nations with the highest levels of environmental regulation.
- Tightening of air quality standards would likely lead to continued improvements in worker productivity.

#### Cons

- Poor environmental quality reduces worker wages in settings where pay is based on performance.
- Worker productivity captures more subtle effects of pollution, which are likely to be widespread.
- Reduced worker productivity occurs at levels of pollution well within current air quality standards and guidelines.
- At higher levels of pollution, poor air quality affects not only worker output but also labor supply.

#### **AUTHOR'S MAIN MESSAGE**

Evidence suggests that pollution can reduce the productivity of individual workers. At the same time, environmental regulations are often considered to be a drag on the economy, as they can slow down production and lead to business closures and job losses, with resulting higher costs for consumers. Yet effective environmental regulations improve the air people breathe and the water they drink, so those who keep their jobs are more likely to be healthier and more productive as a result. The extent to which these gains in worker productivity offset or even overcome the perceived negative effects of regulation is therefore an essential consideration for designing optimal environmental policy.

#### **MOTIVATION**

Poor air quality has been linked with many negative health effects, particularly for more susceptible populations in society such as infants, the elderly, individuals with pre-existing health conditions, and for more severe outcomes, such as mortality and hospitalizations. A growing body of evidence indicates that pollution also has more subtle effects on workers by reducing how much is produced "on the job." Such productivity losses occur at pollution levels that comply with air quality standards and guidelines.

Focusing on worker productivity as an outcome is important, for at least three reasons. First, most prior evidence that has looked at the effects of pollution has focused on health outcomes, and typically rather extreme events, such as mortality and hospitalizations. As such, this approach misses the more subtle effects of pollution that do not lead to such dramatic changes in health, but may nonetheless affect people on a daily basis. If productivity is thought of as a summary measure of the wide range of daily influences that a worker experiences, then it would necessarily have to capture these more subtle daily influences, as well as the more direct and obvious ones, such as asthma attacks.

The second reason for why productivity is an important outcome is that these more subtle effects of pollution on society may be very widespread. Many of the studies that focus on the extreme outcomes mentioned above typically focus on more sensitive populations, such as infants, the elderly, and those with underlying health conditions, rather than on the whole working-age population. They therefore miss a large fraction of the total population. By definition, productivity focuses on the working-age population, and by doing so identifies effects of pollution that may be more widespread than was previously believed.

Third, productivity is an outcome that is easily monetized, which therefore makes it relatively straightforward to calculate its cost to society and to include it in cost-benefit analyses of air quality policies. Quantifying the full range of effects that pollution causes is essential for the setting of optimal environmental policy. Whereas measuring the benefits from various health outcomes involves controversial assumptions, such as monetizing the discomfort caused by illness, productivity effects can be quantified directly as the loss in worker earnings.

This article reviews the small, but growing, literature that relates air pollution to worker productivity. There are significant empirical challenges involved in this field of study, namely the paucity of high-quality data on worker productivity and concerns about the non-random assignment of pollution exposure. Given these concerns, only a handful of reliable studies are available, with evidence in contexts where such data or empirical strategies to address non-random pollution assignment exist. Nonetheless, taken together, the results tell a consistent story: increases in air pollution reduce worker productivity, even at levels of pollution generally considered to be safe. This finding holds across a range of different contexts, from workers accomplishing simple manual tasks to more complex jobs involving higher-order cognitive processes.

# **DISCUSSION OF PROS AND CONS**

# Why might there be a link from pollution to worker productivity?

Research has linked worker productivity with two pollutants: (i) ozone; and (ii) particulate matter (PM). Ozone is a gas that is not directly emitted but forms from complex

interactions between nitrogen oxides and volatile organic chemicals, both of which are directly emitted, in the presence of heat and sunlight. PM, which is typically divided into fine (PM<sub>2.5</sub>) and coarse (PM<sub>10</sub>) particles, consists of solid and liquid particles in the air that vary considerably in size. PM derives from natural sources, such as volcanoes and wildfires, and man-made sources resulting from fossil-fuel combustion.

While both pollutants have well-established effects on various health outcomes, what is more relevant for the context under study are the more subtle effects that may affect productivity. Ozone can lead to minor "insults," or influences, that may not necessitate the use of formal health care, such as decreases in measures of lung performance. PM has been shown to affect blood pressure; cause irritation in the ear, nose, throat, and lungs; and induce mild headaches. PM has also been linked with cognitive effects, such as reductions in test scores. These symptoms from exposure to pollutants can arise as quickly as one hour following exposure, with effects being exacerbated by exercise and continued duration of exposure. (Long-term effects may also result from exposure to these pollutants, but estimating the effects from long-term exposure on productivity has not been the focus of ongoing research; the non-random assignment of pollution exposure is even more complex over longer periods of time.) Figure 1 shows existing government air quality standards for the US and EU, and recommended guidelines defined by the WHO for these two pollutants.

Figure 1. Air quality standards and guidelines

PM	l <sub>2.5</sub> (μg³/m ), daily	$PM_{2.5}$ ( $\mu g^3/m$ ), annual	Ozone (ppb)
US	35	12	70
EU	n/a	25	60
World Health Organizati	on 25	10	50

Notes:  $\mu$ g/m³ = micrograms per meter cubed; ppb = parts per billion. No annual standard for ozone exists.

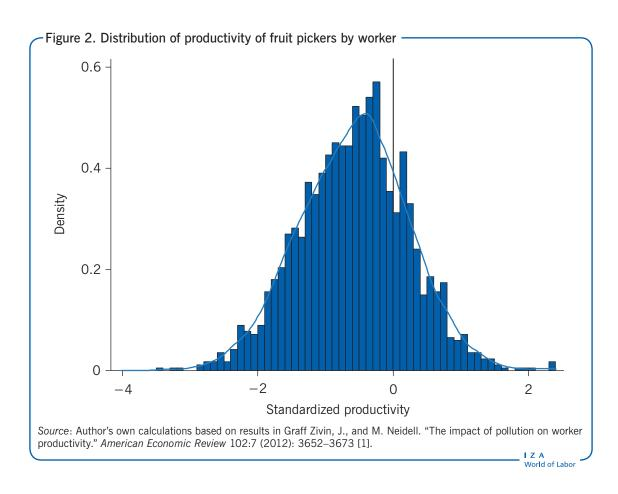
Source: US: Environmental Protection Agency. Online at: https://www.epa.gov; EU: European Commission. Online at: https://ec.europa.eu/commission/index en

IZA

An important difference between the two pollutants is their ability to penetrate indoor settings. Ozone rapidly breaks down and disappears once it enters indoors. Consequently, outdoor and indoor ozone levels show very little correlation. PM<sub>2.5</sub>, however, can easily enter buildings, with indoor levels ranging anywhere from 70–100% of outdoor levels. This suggests that ozone may only affect workers in outdoor settings, while PM<sub>2.5</sub> can affect workers both outdoors and indoors.

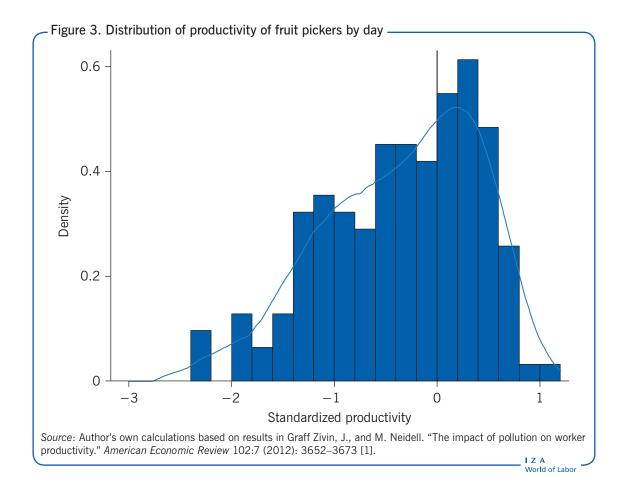
How these subtle changes affect productivity is not well understood. For physically demanding tasks that involve repetitive motions, or standing and/or bending, a plausible link is through increased fatigue and decreased stamina. For tasks without physical demands, the channel may arise through the need for work breaks to care for oneself, as well as a cognitive channel whereby task performance is compromised. Importantly, these channels all reflect subtle changes in health that do not require formal health care usage but may nonetheless affect worker productivity.

Figures 2 and 3 plot the distribution of the productivity of fruit pickers at a farm in California, hinting at the possible role of environmental factors in affecting worker productivity. Since productivity is measured in three distinct crops, output is standardized by subtracting the minimum number of pieces per hour required to reach the piece-rate regime and dividing by the standard deviation of productivity for each crop. Figure 2 plots the average productivity across all workers on the farm by taking the average output of each worker across all days worked at the farm. Not surprisingly, some workers produce considerably more than other workers on a consistent basis. Figure 3 plots the average productivity across days by taking the average of all workers' output on each given day. The variation in productivity across days is nearly as large as that across workers, which suggests a potentially important role for day-to-day factors, such as pollution, in determining productivity.



# Empirical challenges and solutions

There are two major empirical challenges researchers must overcome in order to estimate the effect of pollution on worker productivity. The first centers on the availability of high-quality measures of worker productivity. General measures of labor productivity used as leading indicators of economic growth are widely available. These measures, which essentially divide the total output of a nation by the number of workers, are far from ideal because they do not isolate worker productivity from other inputs, such as physical capital and technology.



The second challenge is the endogeneity of pollution. A large share of pollution is caused by business activity. As firms increase their production (where reliance on workers is a major means of achieving this), they emit more pollutants into the environment. This leads to "reverse causality," where higher levels of productivity lead to higher levels of pollution. Another concern is that individuals may choose where to live (and work) in part based on the level of air quality in that location. When this is the case, it leads to a non-random assignment of pollution, which may give rise to a spurious relationship between pollution and productivity. For example, higher-paid individuals may choose to live in cleaner areas. These higher-paid individuals may have higher levels of human capital or other unobserved factors that affect their productivity, and these are now correlated with their pollution exposure because of their decision regarding where to live.

The main approach for overcoming these issues has been through the use of detailed data on worker productivity from specific firms where individual-level productivity is tracked. This typically arises in situations where performance-based pay is the norm, for example piece-rate wages. These data often come from administrative records that the business uses to pay its workers. Although these measures do not capture all aspects of productivity in all contexts, they are generally a high-quality and reliable measure of worker productivity at the individual level.

With these daily measures of worker productivity, existing studies explore the relationship between pollution and productivity using high-frequency variation in these variables. For

example, daily measures of pollution are correlated with daily measures of productivity, adjusting for other daily-level factors that may affect productivity, such as the weather. This approach addresses the endogeneity concerns because the emissions of the firm being studied are often trivial, or even non-existent, compared to the plethora of industrial activity that affects air quality in the vicinity of the firm. Furthermore, many of the economic factors affecting air quality are unlikely to change on a daily basis. Workers are also followed over time, for as long as they stay with the firm, so any relocation decisions are addressed, which further limits the concerns that stem from endogeneity of pollution exposure.

This approach is not without shortcomings, of which two stand out. First, given the goal of estimating the effect of pollution on worker productivity, it is important to ensure that the estimates are not influenced by changes in labor supply. If pollution affects how many hours someone works, or whether or not someone works at all, then any estimated effects of pollution on productivity could suffer from what is known as "sample selection bias." That is, on a high-pollution day, productivity may be observed for a different sample of workers than on a low-pollution day, and these different samples may have different underlying rates of productivity. If this bias exists, there is no readily available solution to correct it. Instead, its existence must be tested for by assessing whether pollution relates to labor supply. Given that the uniquely collected data sets contain data on labor supply, this can be directly assessed using measures of the probability of working and the number of hours worked. If these outcomes are uncorrelated with pollution, then sample selection bias is not an issue.

It is also worth noting that, although it introduces a bias for understanding the effects of pollution on productivity, a finding that pollution affects labor supply is an important outcome in its own right. If someone misses work because of a high pollution day, the loss in production from that worker is a clear loss to the economy. These effects typically arise at higher levels of pollution. For example, evidence shows that the closing of a large oil refinery in Mexico City led to a significant increase in the amount of time spent at work for people in surrounding neighborhoods [2]. This is a clear economic benefit from reduced pollution. A 2021 study finds a positive impact of air pollution on sick days in Spain by using data from social security records and exploiting variation in particulate matter induced by sand dust traveling from the Sahara desert [3]. Air pollution may not only affect workers directly but also hampers labor supply indirectly through health effects on dependents. Another study from 2017 investigates the effect of PM<sub>2.5</sub> on labor supply in Lima, Peru, and shows that the effect of moderate pollution levels on hours worked is concentrated among households with susceptible dependents, suggesting that caregiving is likely a mechanism, while high concentrations affect all households [4].

An important distinction between labor supply and productivity is that changes in labor supply reflect a more noticeable effect for the employee and employer, which is akin to understanding the more extreme effects from pollution exposure, as has been previously discussed. Changes in worker productivity, on the other hand, reflect a more subtle effect that may go unnoticed by the employer or even the employee. This distinction between absenteeism and presenteesim can be quite important, as some studies estimate the costs of presenteeism to be larger than absenteeism.

The second concern from using daily variation as a means of understanding the relationship between pollution and worker productivity, hinges on potential "confounding" from other environmental sources. The changes in pollution from one day to the next can be driven by economic-related events and natural events. Although economic events, such as traffic delays, can be a source of bias in many settings, they do not present an issue because they are not likely to be related to the activities of the specific firm being studied. As such, the variation in pollution caused by such events is precisely the kind of variation that is useful for understanding the effect of interest. Changes in natural events, such as weather patterns, however, may present an issue because they could affect productivity as well; for example, a hot, humid day may also directly affect worker fatigue. Since weather data are widely available, the main approach for addressing this problem is to assess the sensitivity of results to flexibly including numerous weather measures, such as temperature, humidity, precipitation, and wind.

# Existing micro-level evidence

#### Agricultural sector

The first piece of evidence on this topic examined the effect of ozone on the productivity of agricultural workers at a farm in the Central Valley of California in the US [1]. In this outdoor setting, workers were paid via piece-rate for each unit of fruit they picked, thus providing a clean measure of daily productivity. Using pollution and meteorological data from a nearby monitor, the authors performed regressions that linked daily changes in ozone with daily changes in productivity, while controlling for local meteorological conditions and seasonal trends, given the nature of agricultural work.

The authors found that increases in ozone led to significant decreases in productivity. Workers picked less fruit on days when ozone was higher. Ozone, however, did not affect the labor supply of workers, suggesting sample selection bias was not present. Importantly, the study found that even at relatively low levels of ozone—around 40 ppb (parts per billion), which is well within current air quality standards—there was still an effect on worker productivity. Approximate calculations that apply their estimated effect to the whole of the US suggest that a policy-relevant 10 ppb reduction in the ozone standard would translate into an annual cost saving of approximately \$700 million in labor expenditure in the agricultural sector.

## Manufacturing sector

While agriculture is a large fraction of economic output in many nations around the world, it accounts for a small fraction of national income among nations with the strongest institutional capacity for regulating the environment. The manufacturing sector, on the other hand, represents a much larger share of economic output in such nations. Related evidence links PM<sub>2.5</sub> with worker productivity in the manufacturing sector [5].

In this study, the authors focus on workers at a pear-packing factory in the US [5]. The workers place pears into boxes that are shipped around the country, and receive piece-rate compensation for each box they produce. An important distinction from the agricultural setting is this activity occurs in an indoor environment. Exposure at various

times throughout the day may affect workers, including exposure during the work-shift, given the ability of  $PM_{25}$  to penetrate indoors.

Linking productivity with pollution and meteorological data, the authors found that increases in  $PM_{2.5}$  significantly reduce the number of boxes workers pack. As with the previous study, the authors also found that  $PM_{2.5}$  does not affect labor supply.  $PM_{2.5}$  also had effects on productivity at levels below air quality standards, with effects arising at 20–25  $\mu g/m^3$ . In terms of the magnitude of the effect, based on approximate calculations, the authors estimate that the worker productivity effects represent roughly 25% of the total benefits (as measured by changes in housing values) from improvements in air quality.

In addition to the abovementioned studies, there is further evidence that links air pollution with worker productivity in other contexts. For instance, PM<sub>2.5</sub> has been found to lower the output of manufacturing workers in the Hebei province of northern China [6]. The authors obtained detailed productivity data from two firms and performed a similar analysis to the previously mentioned studies; they found productivity effects from exposure over a 30-day period. A study conducted at multiple locations in an Indian garment factory found that increases in PM<sub>2.5</sub> led to reductions in garment production, with larger effects for more complex tasks and older workers [7].

#### Service sector

The above pieces of evidence focus largely on low-skilled tasks, thus omitting a large fraction of modern economies. In recent work, researchers explore the effect of PM<sub>2.5</sub> on the output of call center workers, which represents an important part of the service sector, in two cities in China [8]. In this setting, worker output is routinely monitored, as the workers receive partly performance-based pay depending on the number of phone calls completed, thus providing precise measures of each worker's daily output. As with the manufacturing study, workers were in an indoor environment.

After linking the worker-level data with nearby pollution and meteorological data, the authors found that increases in pollution lead to significant decreases in worker productivity. On high-pollution days, workers reduced the number of calls they placed or received, with this being largely driven by an increase in the number of breaks taken throughout the day. As with the previous studies, no effects were found for labor supply, suggesting sample selection bias is unlikely to be present.

Unlike the previous two studies, however, the effect only arose when air quality levels exceeded the current air quality standards. This difference could reflect many different factors, such as the different nature of the work and/or the poorer quality measures of pollution. In extrapolating the results to another setting to provide a gauge of the magnitude of the effect, the authors calculate that bringing the city of Los Angeles into compliance with air quality standards would increase service sector productivity by \$374 million.

Focusing on Major League Baseball umpires, workers for whom sustained mental focus is key to job performance, evidence indicates that increases in PM<sub>2.5</sub> have negative effects on the accuracy of their judgement calls [9]. Focusing on the performance of trial judges during court cases in China, authors find that increases in PM<sub>2.5</sub> lead to an increase in case duration (an inverse measure of productivity), with effects stronger for older judges and for more complex cases [10].

#### **Sports**

Air pollution has also been linked with the performance of athletes, an ideal setting for measuring performance. After assigning air quality data to the nearest stadium, the authors of a 2017 study found that the number of passes of German professional football players per match decreased on days with higher levels of PM<sub>10</sub> [11]. Data from marathon runners in China show that athletes run slower on days with higher pollution [12]. Furthermore, evidence indicates that ozone impairs the performance of intercollegiate athletes in the US [13]. These studies reveal pollution effects on physically fit populations, sometimes at relatively low concentrations. While this is a useful measure of a particular aspect of productivity, a limitation is that it is difficult to translate this outcome into economic costs, unlike the case for the previously discussed studies. More importantly, these studies further extend the relevance of the pollution–productivity link to a broader population.

# Existing macro-level evidence

The above studies focus on productivity effects within narrow contexts, leaving open the question of whether effects exist on a more economy-wide basis. Using output and pollution data at the regional and national scale, a 2019 study examines economy-wide harms of pollution; it concludes that increases in PM<sub>2.5</sub> reduce output considerably [14]. Another more recent study investigates the effect of PM<sub>2.5</sub> on productivity for all large Chinese firms [15]. Its estimates suggest that increases in annual pollution cause significant drops in output per worker. Overall, these studies suggest the combined productivity and labor supply effects have large effects at national and even regional scale.

#### LIMITATIONS AND GAPS

Most of the existing studies have focused on isolated contexts, dictated by data availability and ability to isolate causal effects. However, two important gaps are: (i) evidence for the highest-skilled sector, where the value added to the economy is potentially the highest; and (ii) understanding the mechanisms through which these effects arise. In addition, a number of recent studies point to noticeable effects of exposure to poor air quality on emotions, behavioral outcomes, and decision-making that may also have implications for work settings.

Although the productivity loss is a direct measure of welfare effects, it may not fully capture the harm experienced by workers. The loss in potential earnings to the workers, if in a setting with performance-based pay, does not capture any pain and discomfort they experience. Furthermore, all effects reflect short-term relationships. Given that the long-term effects of pollution on health are generally believed to be larger than the short-term effects, the same may be true for productivity. This represents a fruitful area for future research.

#### **SUMMARY AND POLICY ADVICE**

Consistent evidence now exists across multiple settings that air pollution harms worker productivity. These effects arise in both indoor and outdoor environments and at varying levels of worker skill. They also arise at levels of air pollution generally considered to be within existing air quality standards and guidelines. Although the damage per individual

is small when compared to more extreme events, such as mortality and hospitalizations, the effects are more widespread and may thus represent an important cost to society.

There are two related implications from this research. First, in countries with well-enforced air quality policies, an effect on worker productivity is, as a result, a much-overlooked benefit, suggesting a strengthening of air quality policy would lead to greater benefits than previously believed. Second, in countries with more limited air quality policies or ineffective environmental regulations, where the environment is often sacrificed in the name of economic growth, this evidence suggests that such an approach may be misinformed because it overlooks the potential gains to the economy from the improvement in worker productivity. A complete understanding of the full extent of the productivity effects is thus essential for informing these decisions.

# Acknowledgments

The authors thank two anonymous referees and the IZA World of Labor editors for many helpful suggestions on earlier drafts. Previous work of the authors contains a larger number of background references for the material presented here and has been used intensively in all major parts of this article [1], [5], [8]. Version 2 of the article includes a new "Graphical abstract," and a new "Pro" and "Con," and significantly updates the reference lists.

# **Competing interests**

The IZA World of Labor project is committed to the IZA Code of Conduct. The authors declare to have observed the principles outlined in the code.

© Matthew Neidell and Nico Pestel

#### **REFERENCES**

# Further reading

Currie, J., J. Graff Zivin, J. Mullins, and M. Neidell. "What do we know about short- and long-term effects of early-life exposure to pollution?" *Annual Review of Resource Economics* 6:1 (2014): 217–247.

Graff Zivin, J., and M. Neidell. "Environment, health, and human capital." *Journal of Economic Literature* 51:3 (2013): 689-730.

# **Key references**

- [1] Graff Zivin, J., and M. Neidell. "The impact of pollution on worker productivity." *American Economic Review* 102:7 (2012): 3652-3673.
- [2] Hanna, R., and P. Oliva. "The effect of pollution on labor supply: Evidence from a natural experiment in Mexico City." *Journal of Public Economics* 122:C (2015): 65–79.
- [3] Holub, F., L. Hospido, and U. J. Wagner. *Urban Air Pollution and Sick Leaves: Evidence from Social Security Data*. Working Paper, 2021.
- [4] Aragón, F. M., J. J. Miranda, and P. Oliva. "Particulate matter and labor supply: The role of caregiving and non-linearities." *Journal of Environmental Economics and Management* 86 (2017): 295–309.
- [5] Chang, T., J. Graff Zivin, T. Gross, and M. Neidell. "Particulate pollution and the productivity of pear packers." *American Economic Journal: Economic Policy* 8:3 (2016): 141–169.
- [6] He, J., H. Liu, and A. Salvo. "Severe air pollution and labor productivity: Evidence from industrial towns in China." *American Economic Journal: Applied Economics* 11:1 (2019): 173–201.
- [7] Adhvaryu, A., N. Kala, and A. Nyshadham. "Management and shocks to worker productivity." *Journal of Political Economy* 130:1 (2022): 1-47.
- [8] Chang, T., J. Graff Zivin, T. Gross, and M. Neidell. "The effect of pollution on office workers: Evidence from call centers in China." *American Economic Journal: Applied Economics* 11:1 (2019): 151–172.
- [9] Archsmith, J., A. Heyes, and S. Saberian. "Air quality and error quantity: Pollution and performance in a high-skilled, quality-focused occupation." *Journal of the Association of Environmental and Resource Economists* 5:4 (2018): 827–863.
- [10] Kahn, M. E., and P. Li. "Air pollution lowers high skill public sector worker productivity in China." *Environmental Research Letters* 15:8 (2020).
- [11] Lichter, A., N. Pestel, and E. Sommer. "Productivity effects of air pollution: Evidence from professional soccer." *Labour Economics* 48 (2017): 54–66.
- [12] Guo, M., and S. Fu. "Running with a mask? The effect of air pollution on marathon runners' performance." *Journal of Sports Economics* 20:7 (2019): 903–928.
- [13] Mullins, J. T. "Ambient air pollution and human performance: Contemporaneous and acclimatization effects of ozone exposure on athletic performance." *Health Economics* 27:8 (2018): 1189–1200.
- [14] Dechezleprêtre, A., N. Rivers and B. Stadler. *The Economic Cost of Air Pollution: Evidence from Europe*. OECD Economics Department Working Papers No. 1584, 2020.
- [15] Fu, S., V. B. Viard, and P. Zhang. "Air pollution and manufacturing firm productivity: Nationwide estimates for China." *Economic Journal* 131:640 (2021): 3241–3273.

## Online extras

The **full reference list** for this article is available from:

https://wol.iza.org/articles/air-pollution-and-worker-productivity

View the **evidence map** for this article:

https://wol.iza.org/articles/air-pollution-and-worker-productivity/map